Helvar

1x30 W **Dimmable DALI** LED driver (55020)

freedom in lighting

Optional version on request (55026): added lacquer coating provides improved robustness in challenging climate conditions (humidity, temperature).

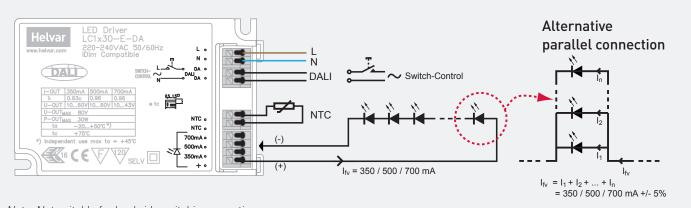
- Selectable constant current output: 350 / 500 / 700 mA
- Maximum 30 W load
- DALI control input, 1 %-100 % dimming range
- Low stand-by power 0.3 W
- Protected up to 4 kV power network fast transients
- High efficiency, 0.87
- Optional click-on strain relief for independent use
- External NTC thermal input

30 W 220-240 VAC, 50-60 Hz





Connections



Note: Not suitable for load side switching operation.

Mains Characteristics

Voltage range 198 - 264 VAC DC range 176 - 280 VDC,

starting voltage > 190 VDC

Max mains current at full load 0.14-0.18 A Frequency 0 / 50 - 60 Hz

 $U-OUT_{max}$ (abnormal) 80 V Stand-by power 0.3 W

Load Output

Efficiency, at full load, typical ≥ 0.86

| I-OUT | 350 mA | 500 mA | 700 mA |
|-------------|-----------|-----------|-----------|
| P-out (max) | 21 W | 30 W | 30 W |
| U-OUT | 10 - 60 V | 10 - 60 V | 10 - 43 V |
| λ | 0.93c | 0.96 | 0.96 |
| η @ max | 0.87 | 0.87 | 0.86 |

Operating Conditions and Characteristics

Max temperature at Tc point $\,$ 75 °C

Ambient temperature range -20...+50 °C * [Independent use Ta_max = +45 °C]

Storage temperature range -40...+80 °C

Maximum relative humidity

Life time 50 000 h, at Tc max

(90 % survival rate)

Connections and Mechanical Data

Wire size $0.5 - 1.5 \text{ mm}^2$

Wire type solid core and fine-stranded

Maximum driver to LED wire length 5m (1 m with NTC)

Weight 123 q

(+17 g, strain relief LC1x30-SR)

Thermal sensor input Input for external

NTC thermal sensor

NTC trigger point 8.2 k Ω IP rating IP20

Conformity & Standards

General and safety requirements EN 61347-1
Particular safety requirements for d.c. or a.c. supplied electronic controlgear for LED modules, acc. to EN 61347-2-13
Thermal protection class EN61347, C5e
Mains current harmonics, acc. to EN 61000-3-2
Limits for Voltage Fluctuations and Flicker, acc to EN 61000-3-3

Radio Frequency Interference, acc. to EN 55015
Immunity standard, acc. to EN 61547
Performance requirements, acc to EN 62384
Digital adressing lighting interface (DALI) ** EN62386-207

Compliant with relevant EU directives

ENEC, CE & SELV marked

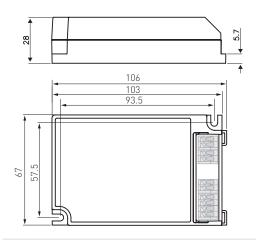
^{*} Coated version: partially allowed condensation, Ta_Min= -40 °C (cable length < 200 m, cable size ≥ 1 mm²)

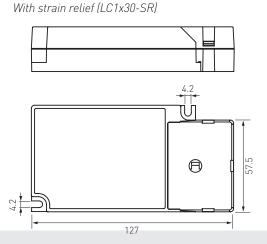
^{**} with additional extensions

Dimensions



freedom in lighting





LC1x30-E-DA LED driver is suited for either in-built and independent luminaire usage. In order to have safe and reliable LED driver operation, the LED luminaires will need to comply with the relevant standards and regulations (e.g. IEC/EN 60598-1). The LED luminaire shall be designed to adequately protect the LED driver from dust, moisture and pollution. The luminaire manufacturer is responsible for the correct choice and installation of the LED drivers according to the application and product datasheets. Specifications of the LED drivers may never exceed the operating conditions as per the product datasheets.

Wiring considerations

Wire type and cross section

• Please refer to datasheets connections & mechanical data

Wiring insulation

• According to recommendations in EN 60598

Maximum wire lengths

• Please refer to datasheets connections & mechanical data

Wire connections

• Please refer to datasheets connections diagram

Miniature Circuit Breakers (MCB)

• Type-C MCB's with trip characteristics in according to EN 60898 are recommended.

LED driver earthing

- LED drivers are designed to support different luminaire classifications, like Class I or Class II fittings (no earth required). Please check the individual LED driver type for its exact safety class rating.
- For Helvar LED drivers to have a reliable operation and EMC performance, the luminaires are expected to have an earth
- When using a SELV-rated LED driver, then the SELV driver output has to be insulated from the luminaire earth connection (ref. EN60598-1 luminaire standard).

Installation & operational considerations

Maximum tc temperature

• Reliable operation and lifetime is only guaranteed if the maximum tc point temperature is not exceeded under the conditions of use.

Strain Relief for independent use

- LC1x30-E-DA LED driver allow use both inside the luminaire and outside the luminaire, via the LC1x30-SR strain relief. The strain relief provides reliable fastening method for the mains and LED output wiring.
- Ensure that the LED driver does not exceed temperature higher than specified on the product datasheets.
- The general preferred installation position of LED drivers is to have the top cover facing upwards.